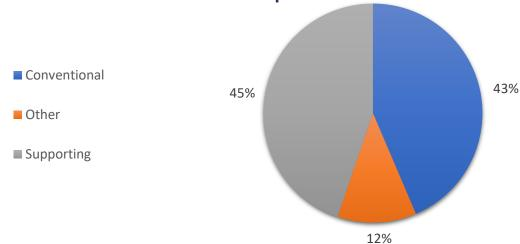


2021—Idaho

Value added [gross domestic product]		Employment		Compensation	
ORSA total	Share of state	ORSA total	Share of state	ORSA total	Share of state
\$2.8 billion	2.9%	32,478 jobs	3.9%	\$1.4 billion	2.6%

Value Added by Select ORSA Activity								
[Thousands of dollars]								
Activity	2019	2020	2021	State rank				
RVing	161,849	207,671	276,330	26				
Hunting/Shooting/Trapping	180,135	206,446	225,590	17				
Boating/Fishing	134,180	178,957	165,187	36				
Equestrian	83,106	73,537	87,423	30				
Motorcycling/ATVing	39,324	48,987	53,772	37				
Snow Activities	60,573	56,679	53,725	21				
Climbing/Hiking/Tent Camping	16,071	18,229	24,655	40				
Bicycling	12,247	15,895	18,220	34				
Recreational Flying	3,274	3,541	4,111	41				





Conventional ORSA activities include traditional outdoor activities, such as camping, hiking, boating, and hunting.

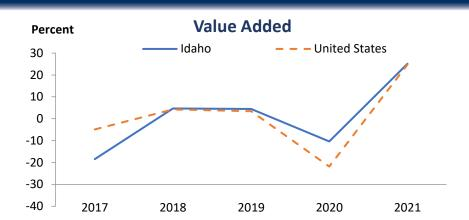
Other ORSA activities include those that take place outside, such as gardening and outdoor concerts.

Supporting ORSA activities are those that contribute to the core activities and include such things as construction, travel and tourism, local trips, and government expenditures.

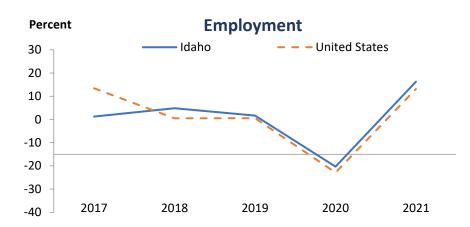
Outdoor Recreation Satellite Account (ORSA)



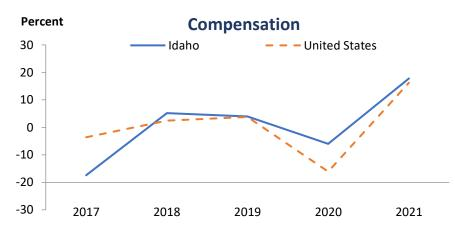
In 2021, Idaho ranked 38th among all states in ORSA value added and 21st among all states in ORSA value-added growth. Since 2020, ORSA value added has grown 25.1 percent in Idaho, compared with an increase of 24.7 percent for the United States.



In 2021, Idaho ranked 36th among all states in ORSA employment and 11th among all states in ORSA employment growth. Since 2020, ORSA employment has grown 16.3 percent in Idaho, compared with an increase of 13.1 percent for the United States.



In 2021, Idaho ranked 36th among all states in ORSA compensation and 13th among all states in ORSA compensation growth. Since 2020, ORSA compensation has grown 17.8 percent in Idaho, compared with an increase of 16.2 percent for the United States. Average compensation per wage-and-salary job in Idaho ORSA industries was \$42,268 in 2021, compared with \$63,512 for all salaried jobs in the state.



ORSA value added consists of the gross output of an industry less its intermediate inputs; the contribution of an industry to gross domestic product.

ORSA employment consists of all wage-and-salary jobs in which workers are engaged in the production of ORSA goods and services.

ORSA compensation consists of the remuneration (including wages and salaries as well as benefits, such as employer contributions to pension and health funds) payable to employees in return for their ORSA work during a given year.